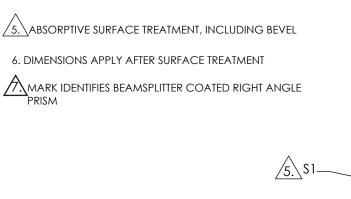
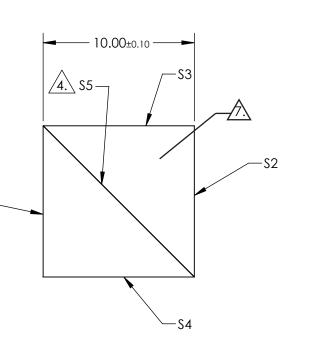
NOTES:

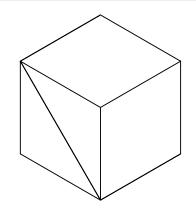
1. SUBSTRATE: N-BK7

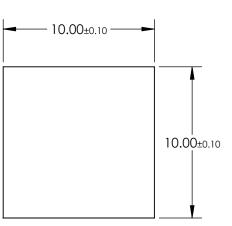
- 2. BEAM DEVIATION: ≤3 ARCMIN
- 3. COATING (APPLY ACROSS CLEAR APERTURE):
 COATING SPECIFICATIONS APPLY FROM 400 TO 700nm
 \$2, \$3, \$4: R(AVG) 30%
 T(AVG): 70%
 \$5: MULTILAYER DIELECTRIC











POR INFORMATION ONLY DO NOT MANUFACTURE PARTS TO THIS DRAWING

,		
	\$2, \$3, \$4	
SHAPE	PLANO	
SURFACE FLATNESS	λ/8	
SURFACE QUALITY	60 - 40	
CLEAR APERTURE	>90%	
BEVEL	PROTECTED AS NEEDED	

SPECIFICATIONS SUBJECT TO CHANGE WITHOUT NOTICE DIMENSIONS ARE FOR REFERENCE ONLY

THIRD ANGLE PROJECTION	ϕ	TITLE	10mm, 30R/70T, Standard In-Line Cube Beamsplitter	
ALL DIMS IN	mm	DWG NO	20173	SHEET 1 OF 2